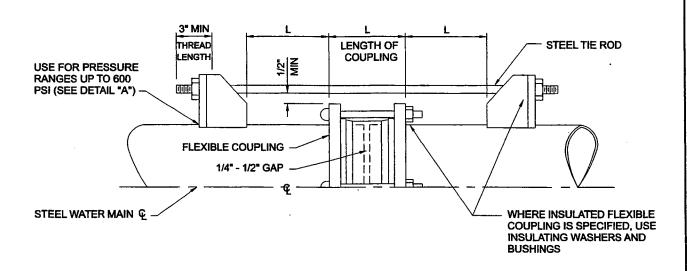
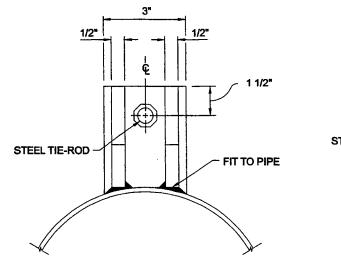
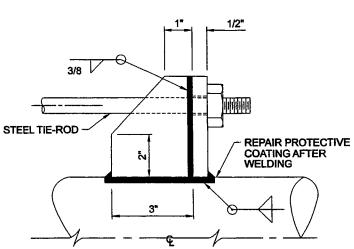
## **FLEXIBLE COUPLING TIES**

(FOR ABOVE GROUND INSTALLATIONS OR IN VAULTS)







## **DETAIL "A"** NTS

## SIZES CALCULATED USING FS=2 AND S=20,000 ALLOWABLE

600 PSI MAX			400 PSI MAX			200 PSI MAX		
PIPE	TIE RODS		PIPE	TIE RODS		PIPE	TIE RODS	
SIZE	NO.	DIA	SIZE	NO.	DIA	SIZE	NO.	DIA
4"	2	3/4"	4"	2	5/8"	4"	2	1/2"
6"	3	7/8"	6"	2	7/8"	6"	2	5/8"
8*	4	1"	8"	3	1"	8"	2	7/8"
10"	_6	1"	10"	4	1"	10"	2	1"
12"	6	1 1/4"	12"	6	1"	12"	3	1"

## LOS ANGELES COUNTY WATERWORKS DISTRICTS

DEPARTMENT OF PUBLIC WORKS

STANDARD PLAN

W-18

SHEET 1 OF 1

**APPROVED** 

ASSISTANT DEPUTY DIRECTOR

**APRIL 2004** 

DATE