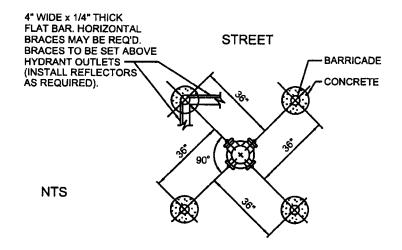
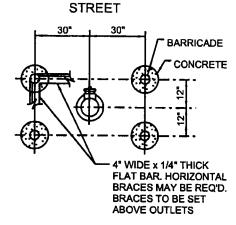
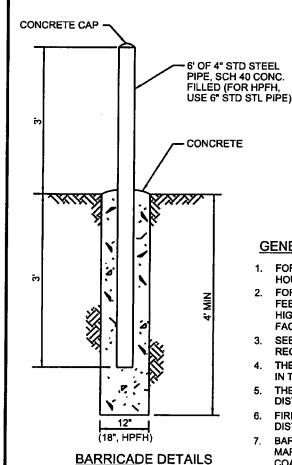
## BARRICADES - FIRE HYDRANT AND OTHER

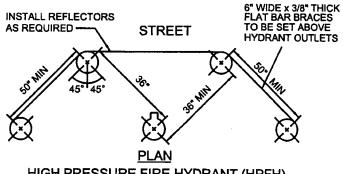


PLAN
FIRE HYDRANT BARRICADES
(SEE NOTE 6)



PLAN
OTHER BARRICADES
(SEE NOTE 7)





HIGH PRESSURE FIRE HYDRANT (HPFH) (SEE NOTE 6)

## **GENERAL NOTES:**

- FOR METER BOX MARKERS, THE MARKING SHALL BE "METER" AND THE HOUSE NO. ON THE BARRICADE IN SAME MANNER AS FOR VALVE MARKERS.
- 2. FOR VALVE MARKERS, THE LETTERS "VALVE" AND DISTANCE TO VALVE IN FEET SHALL BE WELDED OR BRAZED VERTICALLY ON BARRICADE IN 2 INCH HIGH LETTERS BEFORE PAINTING. LETTERS TO BE ON SIDE OF BARRICADE FACING VALVE.
- SEE PLANS FOR NUMBER OF BARRICADES TO BE USED AND IF BRACES ARE REQUIRED.
- 4. THE EXACT LOCATION OF BARRICADES MAY BE CHANGED BY THE DISTRICT IN THE FIELD.
- THE STEEL PIPE ABOVE GROUND SHALL BE PAINTED WITH 2 COATS OF DISTRICT APPROVED RED PRIMER.
- FIRE HYDRANT BARRICADES SHALL BE PAINTED WITH 2 FINISH COATS OF DISTRICT APPROVED SAFETY YELLOW.
- BARRICADES FOR FLUSHOUTS, AIR RELEASE VALVES, VAULT VENTS, AND MARKERS FOR VALVES AND METER BOXES SHALL BE PAINTED WITH 2 FINISH COATS OF DISTRICT APPROVED FOREST GREEN.

## LOS ANGELES COUNTY WATERWORKS DISTRICTS

DEPARTMENT OF PUBLIC WORKS

LITYTIBLE CLOR

STANDARD PLAN

W-14

SHEET 1 OF 1

**APPROVED** 

SEPTEMBER 2008
DATE